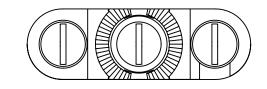
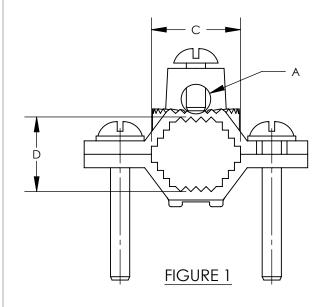
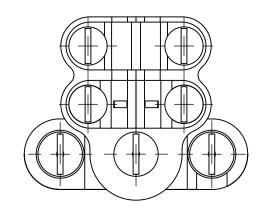
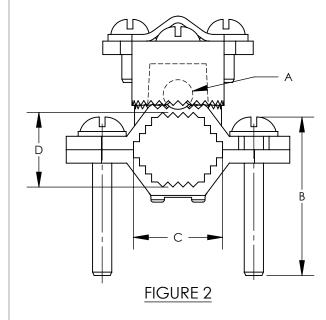
## THIS COPY IS PROVIDED ON A RESTRICTED BASIS AND IS NOT TO BE USED IN ANY WAY DETRIMENTAL TO THE INTERESTS OF PANDUIT CORP.

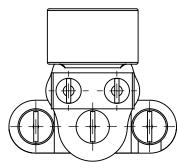
D











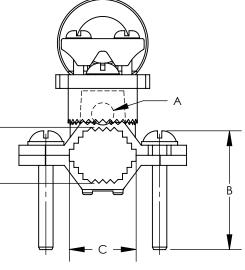


FIGURE 3

					GROUNDING WIRE	DIMENSIONS - IN [mm] +/05 [1.3]					
PARTNUMBER	FIG.	SIZE	DESCRIPTION	WATER PIPE SIZE		A DIA	В	с	D		
GPCH2-1	1	N/A	GROUND CLAMPS BARE WIRE WITH SERRATED HEAD	1/2" - 1"	10 - 2 STR	.33 [8.4]	1.65 [41.9]	.88 [22.4]	.69 [17		
GPCH2-2	1	N/A	GROUND CLAMPS BARE WIRE WITH SERRATED HEAD	1-1/4" - 2"	10 - 2 STR	.33 [8.4]	2.22 [56.4]	2.09 [53.1]	1.25 [3		
GPCH2-4	1	N/A	GROUND CLAMPS BARE WIRE WITH SERRATED HEAD	2-1/2" - 4"	10 - 2 STR	.33 [8.4]	4.25 [108.0]	4.19 [106.4]	2.59[6		
GPCH2-6	GPCH2-6 1 N/A GROUND CLAMPS BARE WIRE WITH SERRATED HEAD				10 - 2 STR	.33 [8.4]	5.20 [132.1]	5.94 [150.9]	2.64 [6		
GPCH4/0-1	2	N/A	GROUND CLAMPS BARE WIRE WITH SERRATED HEAD & ADAPT HUB	1/2" - 1"	8 - 4/0 STR	.33 [8.4]	1.65 [41.9]	.88 [22.4]	.69 [17		
GPCH4/0-2	2	N/A	GROUND CLAMPS BARE WIRE WITH SERRATED HEAD & ADAPT HUB	1-1/4" - 2"	8 - 4/0 STR	.33 [8.4]	2.22 [56.4]	2.09 [53.1]	1.25 [3		
GPCH4/0-1D	2	N/A	GROUND CLAMPS BARE WIRE WITH SERRATED HEAD & ADAPT HUB, DB	ID CLAMPS BARE WIRE WITH SERRATED HEAD & ADAPT HUB, DB 1/2" - 1" 8 - 4/0 STR .33 [8.4]							
GPCH4/0-2D	2	N/A	GROUND CLAMPS BARE WIRE WITH SERRATED HEAD & ADAPT HUB, DB	1-1/4" - 2"	8 - 4/0 STR	.33 [8.4]	2.22 [56.4]	C D   9] .88 [22.4] .69 [17   4] 2.09 [53.1] 1.25 [3   .0] 4.19 [106.4] 2.59 [6   .1] 5.94 [150.9] 2.64 [6   9] .88 [22.4] .69 [17   4] 2.09 [53.1] 1.25 [3   0] 4.19 [106.4] 2.59 [6   1 5.94 [150.9] 2.64 [6   9] .88 [22.4] .69 [17   4] 2.09 [53.1] 1.25 [3   .0] 4.19 [106.4] 2.59 [6   .1] 5.94 [150.9] 2.64 [6   9] .88 [22.4] .69 [17   9] .88 [22.4] .69 [17   9] .88 [22.4] .69 [17   9] .88 [22.4] .69 [17   9] .88 [22.4] .69 [17   9] .88 [22.4] .69 [17   9] .88 [23.1] 1.25 [3   4] 2.09 [53.1] 1.25 [3   4] 2.09 [53.1] 1.25 [3   4]			
GPCH4/0-4	2	N/A	GROUND CLAMPS BARE WIRE WITH SERRATED HEAD & ADAPT HUB	2-1/2"-4"	8 - 4/0 STR	.33 [8.4]	4.25 [108.0]	4.19 [106.4]	2.59 [6		
GPCH4/0-6	2	N/A	GROUND CLAMPS BARE WIRE WITH SERRATED HEAD & ADAPT HUB	4-1/2"-6"	8 - 4/0 STR	.33 [8.4]	5.20 [132.1]	5.94 [150.9]	2.64 [6		
GPCH2/0-1-12	3	1/2"	GROUND CLAMP FOR RIGID CONDUIT 360 DEG HUB CONDUIT	1/2" - 1"	10 - 2/0 STR	.33 [8.4]	1.65 [41.9]	.88 [22.4]	.69 [1		
GPCH3/0-1-34	3	3/4"	GROUND CLAMP FOR RIGID CONDUIT 360 DEG HUB CONDUIT	1-1/4" - 2"	10 - 3/0 STR	.33 [8.4]	1.65 [41.9]	.88 [22.4]	.69 [1		
GPCH3/0-1-1	3	1"	GROUND CLAMP FOR RIGID CONDUIT 360 DEG HUB CONDUIT	1/2" - 1"	10 - 3/0 STR	.33 [8.4]	1.65 [41.9]	.88 [22.4]	.69 [1		
GPCH2/0-2-12	3	1/2"	GROUND CLAMP FOR RIGID CONDUIT 360 DEG HUB CONDUIT	1-1/4" - 2"	10 - 3/0 STR	.33 [8.4]	2.22 [56.4]	2.09 [53.1]	1.25 [3		
GPCH3/0-2-34	3	3/4"	GROUND CLAMP FOR RIGID CONDUIT 360 DEG HUB CONDUIT	1-1/4" - 2"	10 - 3/0 STR	.33 [8.4]	2.22 [56.4]	2.09 [53.1]	1.25 [3		
GPCH3/0-2-1	3	1"	GROUND CLAMP FOR RIGID CONDUIT 360 DEG HUB CONDUIT	1-1/4" - 2"	10 - 3/0 STR	.33 [8.4]	2.22 [56.4]	2.09 [53.1]	1.25 [3		
GPCH2/0-4-12	3	1/2"	GROUND CLAMP FOR RIGID CONDUIT 360 DEG HUB CONDUIT	2-1/2"-4"	10 - 2/0 STR	.33 [8.4]	4.25 [108.0]	4.19 [106.4]	2.59 [6		
GPCH3/0-4-34	3	3/4"	GROUND CLAMP FOR RIGID CONDUIT 360 DEG HUB CONDUIT	2-1/2"-4"	10 - 3/0 STR	.33 [8.4]	4.25 [108.0]	4.19 [106.4]	2.59 [6		
GPCH3/0-4-1	3	1"	GROUND CLAMP FOR RIGID CONDUIT 360 DEG HUB CONDUIT	2-1/2"-4"	10 - 3/0 STR	.33 [8.4]	4.25 [108.0]	4.19 [106.4]	2.59 [6		
GPCH2/0-6-12	3	1/2"	GROUND CLAMP FOR RIGID CONDUIT 360 DEG HUB CONDUIT	4-1/2"-6"	10 - 2/0 STR	.33 [8.4]	5.20 [132.1]	5.94 [150.9]	2.64 [6		
GPCH3/0-6-34	3	3/4"	GROUND CLAMP FOR RIGID CONDUIT 360 DEG HUB CONDUIT	4-1/2"-6"	10 - 3/0 STR	.33 [8.4]	5.20 [132.1]	5.94 [150.9]	2.64 [6		
GPCH3/0-6-1	3	1"	GROUND CLAMP FOR RIGID CONDUIT 360 DEG HUB CONDUIT	4-1/2"-6"	10 - 3/0 STR	.33 [8.4]	5.20 [132.1]	5.94 [150.9]	2.64 [6		
		1		TITLE	ONZE GROU	IND PIPE FOR BAR	CLAMP	WITH SW			

00	7/12	JHNU	SRBI	RGB	DRAWING RELEASED	10J018AI-JC
REV	DATE	BY	СНК		DECODIDITION	ECN
REV	DATE	DĬ	CHK	APR	DESCRIPTION	ECN

## NOTES:

- 1. MATERIAL: BODY BRONZE (GUN METAL) SCREW PHOS. BRONZE (GPCH4/0-1D, GPCH4/0-2D) STEEL, ZINC PLATED
- 2. PARTS ARE CULUS LISTED TO UL467 AS GROUNDING & BONDING EQUIPMENT.
- 3. RATED FOR DIRECT BURIAL (GPCH4/0-1D, GPCH4/0-2D ONLY)
- 4. SEE WWW.PANDUIT.COM FOR PART NUMBER SUFFIX DESIGNATION FOR PACKAGE SIZE.



Ŧ

GPCH4/0-1D GPCH4/0-2D ONLY

ITEM REVISION NAME		10J018	AI/00					
DATASET FILE NAME	10J018AI-	JC/00	.slddr	W				
UNLESS DIMENSIONA .X ± .XX ±	S OTHERW		SEE NOTES					
	$-\bigcirc$		ihird a Projec		DRAWING NUMBER	10J018AI	-JC	
DRAWN BY DA	7/12	<sup>снк</sup> SRBI	SCALE	N/A	SHEET	Г 1 ОF 1	size B	